

CKL-iH/-iV-1400 EVO CKL-iH/-iV-2400 EVO CKL-iH/-iV-3300 EVO

Length*	mm	1525	2033	2033
Depth	mm	750	750	950
Total height	mm	1309 / 1315	1716 / 1720	1716 / 1720
Duct connection dimensions	mm	612x409 / 596x206	612x612 / 596x307	815x612 / 799x307
Weight of basic unit	kg	250	360	450
Nominal flow rate	m³/h	1400	2400	3300
	Depth Total height Duct connection dimensions Weight of basic unit	Depth mm Total height mm Duct connection dimensions mm Weight of basic unit kg	Depth mm 750 Total height mm 1309 / 1315 Duct connection dimensions mm 612x409 / 596x206 Weight of basic unit kg 250	Depth mm 750 750 Total height mm 1309 / 1315 1716 / 1720 Duct connection dimensions mm 612x409 / 596x206 612x612 / 596x307 Weight of basic unit kg 250 360

*With/without boost damper

		CKL-A-1400 EVO	CKL-A-2400 EVO	CKL-A-3300 EVO
Length*/**	mm	1525	2033	2033
Depth (incl. roof)	mm	815	815	1017
Total height	mm	1455	1860	1860
Duct connection dimensions	mm	612x409	612x612	815x612
Weight	kg	315	460	555
Nominal flow rate	m³/h	1400	2400	3300


^{*}With/without boost damper

11.19/GB - Subject to modifications

WOLF GmbH 84048 Mainburg, Germany

Tel. +49(0)8751/74-0 Fax +49(0)8751/74-1600

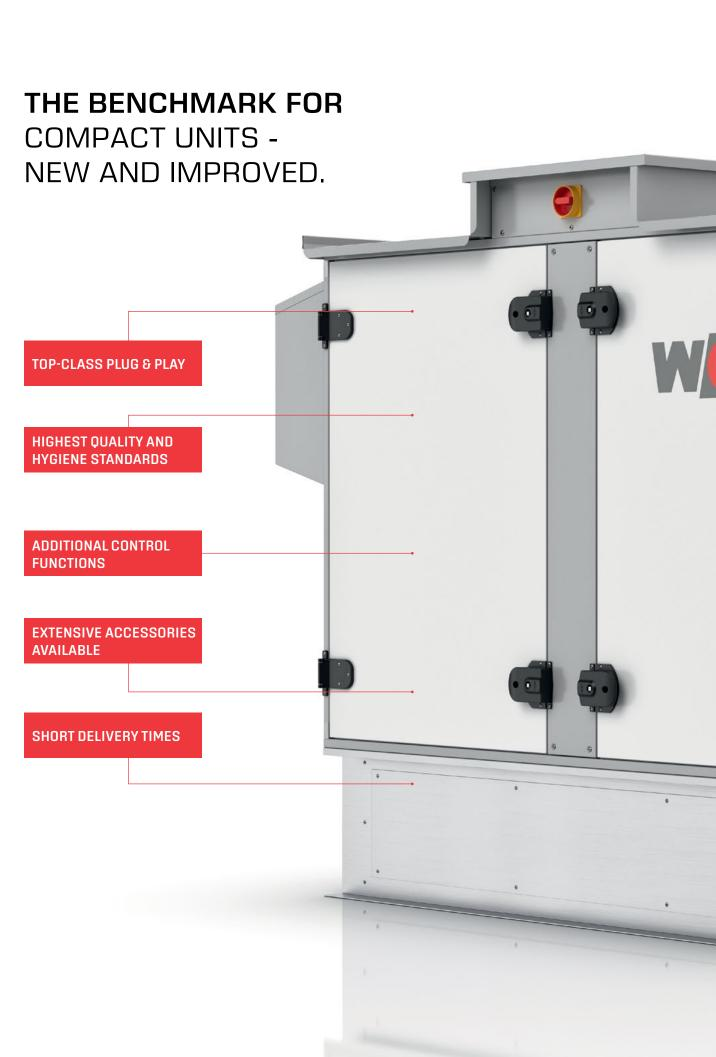
www.WOLF.eu info@WOLF.eu



WOLF CKL EVO COMPACT VENTILATION UNIT

FAST & PERFECT FROM PLANNING TO INSTALLATION





^{**}Without hoods

THE BENCHMARK FOR COMPACT UNITS - NEW AND IMPROVED

CKL EVO

EVEN MORE POSSIBILITIES FROM THE INITIAL CONCEPT

The highest quality and hygienic standards, unparalleled compactness combined with intelligent ease of installation - properties that already make the CKL compact device series a success. And the EVOlution begins: With practical, state-of-the-art new features and increased performance values, WOLF has completely revised the product series.

Thanks to the outstanding achievements of our development engineers: Higher air handling rates at the same or smaller appliance dimensions compared with the previous product line.

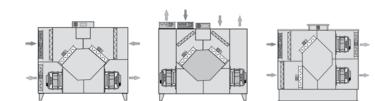


Numerous extension options:

- Expanded integrated control
- Even more accessories
- Increased heating output
- Equipped to satisfy all standards: Double filter and pocket filter module
- Monitoring of the system with simple Smartset access via app and PC



CKL 4700 evo



Available with horizontal or vertical duct connection and as outdoor unit

PLANNED IN 5 MINUTES WITH THE 5-MINUTE COMPACT CONFIGURATOR

Exporting of:



 Technical data • BIM data

Custom-built in 13 business days

DEVELOPED FOR HYGIENIC, EFFICIENT OPERATION

AND SIMPLE MAINTENANCE



BY PERFECTIONISTS FOR EXPERTS

THE MOST INSTALLATION-FRIENDLY UNIT ON THE MARKET



Extremely compact dimensions



Unique lengthwise separation for easy transport of the larger CKL 4700 evo and CKL 6100 evo indoor units



Easy lifting makes handling at the construction site child's play



No need to drill holes in outdoor units for running supply lines



Heating - cooling - ventilation in a single package. The Clima Split system is easy to expand and can be installed in just a few steps.



